





designated according to Article 29 of the Regulation (EU) No 305/2011 and member of EOTA (European Organisation for Technical Assessment, www.eota.eu)

European Technical Assessment

ETA 14/0317 of 22/08/2014

Technical Assessment Body issuing the ETA and designated according to Article29 of the Regulation (EU) No 305/2011:UL International (UK) Ltd			
Trade name of the construction product	Joints Fire Graphite Pro+		
Product family to which the construction product belongs	Fire Stopping and Sealing Product: • Penetration Seals		
Manufacturer	Joints L.R. Oy. Teollisuustie 6 51200 Kangasniemi Finland		
Manufacturing plant(s)	A/003		
This European Technical Assessment contains	13 pages including 1 Annex which forms an integral part of this assessment.		
This European Technical Assessment is issued in accordance with regulation (EU) No 305/2011, on the basis of	ETAG 026-2, edition 2011, used as European Assessment Document (EAD).		

Translations of this European Technical Assessment in other languages shall fully correspond to the original issued document and should be identified as such.

Communication of this European Technical Assessment, including transmission by electronic means, shall be in full. However, partial reproduction may be made, with the written consent of the issuing Technical Assessment Body. Any partial reproduction has to be identified as such.

Table of Contents

I.	SPECI	IFIC PARTS OF THE EUROPEAN TECHNICAL ASSESSMENT	3
1	Т	echnical description of the product	3
2		pecification of the intended uses of the product in accordance with the applicable European Assessment Document (Hereinafter AD): ETAG 026-2	
3	P	erformance of the product and references to the methods used for its assessment	5
4		SSESSMENT AND VERIFICATION OF CONSTANCY OF PERFORMANCE (HEREINAFTER AVCP) SYSTEM APPLIED, WITH REFERENCE TO I'S LEGAL BASE	
5	Т	echnical details necessary for the implementation of the AVCP system, as provided for in the applicable EAD	6
6	ls	sued on:	7
ANNE	ХА-	Resistance to Fire Classification – Joints Fire Graphite Pro+	8
A.:	L FI	lexible or rigid wall constructions with wall thickness of minimum 100 mm	8
	A.1.1	Penetration seals, in drywalls* and concrete/masonry walls	8
A.2	2 R	igid walls constructions with wall thickness of minimum 150 mm	10
	A.2.1	Penetration seals for pipes, in concrete/masonry walls	10
	A.2.2	Penetration seals for cables, in concrete/masonry walls	11
A.3	B R	igid floor constructions with floor thickness of minimum 150 mm	12
	A.3.1	Penetration seals, surface mounted in concrete floors	12

I. SPECIFIC PARTS OF THE EUROPEAN TECHNICAL ASSESSMENT

1 <u>Technical description of the product</u>

- 1) Joints Fire Graphite Pro+ is a sealant and pipe closure device used to form penetration seals where combustible pipes and cables penetrate walls and floors.
- 2) The Joints Fire Graphite Pro+ is supplied in liquid form contained within 310 & 380 ml cartridges and 600 ml foil packs. The sealant is gunned into the aperture in the separating element and around the service or services, to a specified depth utilising mineral fibre insulation backing material.
- 3) The applicant has submitted a written declaration that the product and/or constituents of the product contains no substances which have been classified as dangerous according to Directive 67/548/EEC and Regulation (EC) No. 1272/2008 and listed in the 'indicative list on dangerous substances' of the EGDS taking into account the installation conditions of the construction product and the release scenarios resulting from there.

In addition to the specific clauses relating to dangerous substances contained in this European Technical Assessment, there may be other requirements applicable to the products falling within its scope (e.g. transposed European legislation and national laws, regulations and administrative provisions). In order to meet the provisions of the Construction Products Regulation, these requirements need also to be complied with, when and where they apply.

4) The use catagory of Joints Fire Graphite Pro+ in relation to BWR 3 (Hygiene, health and environment) is IA1, S/W3

2 <u>Specification of the intended uses of the product in accordance with the applicable European Assessment</u> <u>Document (Hereinafter EAD): ETAG 026-2</u>

Detailed information and data is given in Annex A.

The intended use of system Joints Fire Graphite Pro+ is to reinstate the fire resistance performance of flexible wall and rigid wall and floor constructions, where they are penetrated by services.

- 1) The specific elements of construction that the system Joints Fire Graphite Pro+ may be used to provide a penetration seal in, are as follows:
 - Flexible walls: The wall must have a minimum thickness of 100 mm and comprise steel studs lined on both faces with minimum 2 layers of 12.5 mm thick boards. The walls must also incorporate a full fill core insulation of Stonewool (35kg/m3 density).
 Rigid walls: The wall must have a minimum thickness of 100 mm and comprise concrete, aerated concrete or masonry, with a minimum density of 650 kg/m3.
 Rigid floors: The floor must have a minimum thickness of 150 mm and comprise aerated concrete or concrete with a minimum density of 650 kg/m3.

The supporting construction must be classified in accordance with EN 13501-2 for the required fire resistance period.

2) The system Joints Fire Graphite Pro+ may be used to provide a penetration seal with specific supporting constructions and substrates (for details see Annex A).

- 3) The provisions made in this European Technical Assessment are based on an assumed working life of the Joints Fire Graphite Pro+ of 10 years, provided that the conditions laid down in the manufacturers datasheet and instructions for the packaging/transport/storage/installation/ use/repair are met. The indications given on the working life cannot be interpreted as a guarantee given by the producer, but are to be regarded only as a means for choosing the right products in relation to the expected economically reasonable working life of the works.
- 4) Type Z₂: intended for use at internal conditions with humidity classes other than Z1, excluding temperatures below 0°C.

Product-type: Sealant/Pipe closure Intended use: Pen			netration Seal
Basic requirement for construction work	Basic Requirement		Performance
	BWR 1 Mechanical re	sistance and stabilit	у
-	Nor	ie	Not relevant
	BWR 2 Safety	in case of fire	
EN 13501-1	Reaction	n to fire	Class F (not tested)
EN 13501-2	Resistanc	ce to fire	Annex A
	BWR 3 Hygiene, hea	Ith and environment	
EN 1026:2000	Air permeability (r	naterial property)	No performance determine
ETAG 026-2, Annex C	Water permeability	(material property)	No performance determine
Declaration of manufacturer	Release of dangerous substances		Use categories: IA1, S/W3 Declaration of manufacture
	BWR 4 Sat	fety in use	
EOTA TR 001:2003	Mechanical resist	ance and stability	No performance determine
EOTA TR 001:2003	Resistance to im	pact/movement	No performance determine
EOTA TR 001:2003	Adhesion		No performance determine
	BWR 5 Protection	on against noise	
EN 10140-2/ EN ISO 717-1	Airborne sound insulation*		53 (0;-1) dB
	BWR 6 Energy econor	ny and heat retentio	'n
EN 12664, EN 12667 or EN 12939	Thermal p	Thermal properties	
EN ISO 12572 EN 12086	Water vapour permeability		No performance determine
	General aspects relat	ting to fitness for use	2
EOTA TR 024:2009, clause 3.1.11 & 3.1.12	Durability and	serviceability	Z ₂
	BWR 7 Sustainable us	e of natural resource	25
-	-		No performance determine

3 Performance of the product and references to the methods used for its assessment

* At 25 mm depth

4 ASSESSMENT AND VERIFICATION OF CONSTANCY OF PERFORMANCE (HEREINAFTER AVCP) SYSTEM APPLIED, WITH REFERENCE TO ITS LEGAL BASE

According to the decision 1999/454/EC – Commission Decision of date 22nd June 1999 on on the procedure for attesting the conformity of construction products pursuant to Article 20(2) of Council Directive 89/106/EEC as regards fire stopping, fire sealing and fire protective products, published in the Official Journal of the European Union (OJEU) L178/52 of 14/07/1999, see http://eur-lex.europa.eu/JOIndex.do) of the European Commission¹, as amended, the system(s) of assessment and verification of constancy of performance (see Annex V to Regulation (EU) No 305/2011) given in the following table(s) applies (apply).

Product(s)	Intended use(s)	Level(s) or class(es)	System(s)
Fire stopping and Fire Sealing Products	For fire compartmentation and/or fire protection or fire performance	Any	1

5 <u>Technical details necessary for the implementation of the AVCP system, as provided for in the applicable</u> <u>EAD</u>

Tasks of the manufacturer:

Factory production control

The manufacturer shall exercise permanent internal control of production. All the elements, requirements and provisions adopted by the manufacturer shall be documented in a systematic manner in the form of written policies and procedures, including records of results performed. This production control system shall ensure that the product is in conformity with this European Technical Assessment.

The manufacturer may only use initial / raw / constituent materials stated in the technical documentation of this European Technical Assessment.

The factory production control shall be in accordance with the Control Plan of 1st July 2014 relating to the European Technical Assessment ETA 14/0317 issued on 22/08/14 which is part of the technical documentation of this European Technical Assessment. The "Control Plan" is laid down in the context of the factory production control system operated by the manufacturer and deposited at UL International (UK) Ltd.

The results of factory production control shall be recorded and evaluated in accordance with the provisions of the Control Plan.

¹ Official Journal of the European Communities L178/52 of 14/7/1999

Other tasks of the manufacturer

Additional information

The manufacturer shall provide a technical data sheet and an installation instruction with the following minimum information:

- (a) Technical data sheet:
 - Field of application:
 - Building elements for which the penetration seal is suitable, type and properties of the building elements like minimum thickness, density, and in case of lightweight constructions the construction requirements.
 - Limits in size, minimum thickness etc. of the penetration seal
 - Construction of the penetration seal including the necessary components and additional products (e.g. backfilling material) with clear indication whether they are generic or specific.
- (b) Installation instruction:
 - Steps to be followed
 - Procedure in case of retrofitting
 - Stipulations on maintenance, repair and replacement

6 Issued on:

22nd August 2014

Report by:

Plin

C. Johnson Staff Engineer Building and Life Safety Technologies

For and on behalf of UL International (UK) Ltd.

Reviewed by:

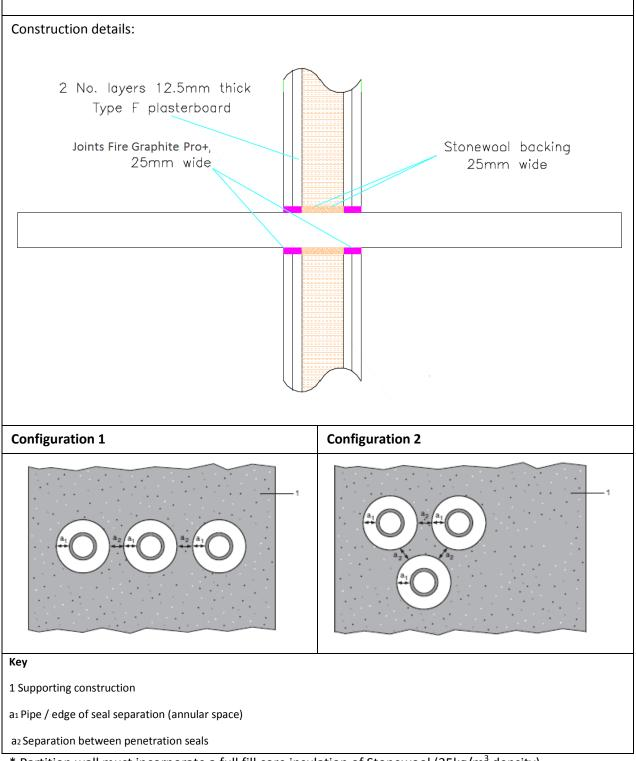
C. W. Miles Business Manager – Europe & Latin America Building and Life Safety Technologies

ANNEX A – Resistance to Fire Classification – Joints Fire Graphite Pro+

A.1 Flexible or rigid wall constructions with wall thickness of minimum 100 mm

A.1.1 Penetration seals, in drywalls* and concrete/masonry walls

Penetration Seal: Combustible pipes sealed with Joints Fire Graphite Pro+, to both sides of the wall backed with Stonewool (35kg/m³ density), 25 mm deep. Minimum separation between penetration seals of 30 mm.



* Partition wall must incorporate a full fill core insulation of Stonewool (35kg/m³ density)

Α.	1	.1	۱.	1

Services	Seal &	Permitted configuration	Classification	
PVC-U pipe according to EN 1329-1, EN	Backing width	for seal separation		
1452-2 and EN 1453-1 [^] , PVC-C				
according to EN 1566-1				
Diameter 40 mm, wall thickness 1.9 -		1 & 2 between PVC-U		
3.7 mm to diameter 110 mm, wall		pipes		
thickness 2.7-6.6 mm			EI 120 U/C, EI 120 C/C	
Diameter 40, wall thickness 1.9 – 3.7		1 & 2 between PVC-U		
mm		pipes & between 40 mm		
	10-30 mm	Ø PE pipes		
Diameter 40 mm, wall thickness 1.9 -	10 50 mm	1 & 2 between PVC-U		
3.7 mm to diameter 110 mm, wall		pipes & between 40-110	EI 60 U/C, EI 60 C/C	
thickness 2.7-6.6 mm		mm Ø PE pipes		
Diameter 40 mm, wall thickness 1.9 -		1 & 2 between PVC-U		
3.7 mm to diameter 110 mm, wall		pipes & between 110	EI 120 U/C, EI 120 C/C	
thickness 2.7-6.6 mm		mm Ø PP pipes		
PE pipe according to EN 1519-1, EN 1220 from SAN+PVC according to EN 1565-1	1-2 and EN 12006	5-1 [°] , ABS according to EN 14	55-1 and pipes made	
Diameter 40 mm, wall thickness		1 & 2 between PE pipes		
2.4-3.7 mm		& between 40 mm Ø	EI 120 U/C, EI 120 C/C	
		PVC-U pipes		
Diameter 40, wall thickness 2.4-3.7		1 & 2 between PE pipes		
mm to diameter 110 mm, wall	10-30 mm	& between 40-110 mm	EI 60 U/C, EI 60 C/C	
thickness 4.3-10 mm		Ø PVC-U pipes		
Diameter 110 mm, wall thickness		1 between PE pipes	E 120 U/C, E 120 C/C	
4.3-10 mm			EI 90 U/C, EI 90 C/C	
PP pipe according to EN 1852-1: 2009				
Diameter 110 mm, wall thickness	20	1 & 2 between 40-110		
6.6 mm	30 mm	mm Ø PVC-U pipes	EI 120 U/C, EI 120 C/C	

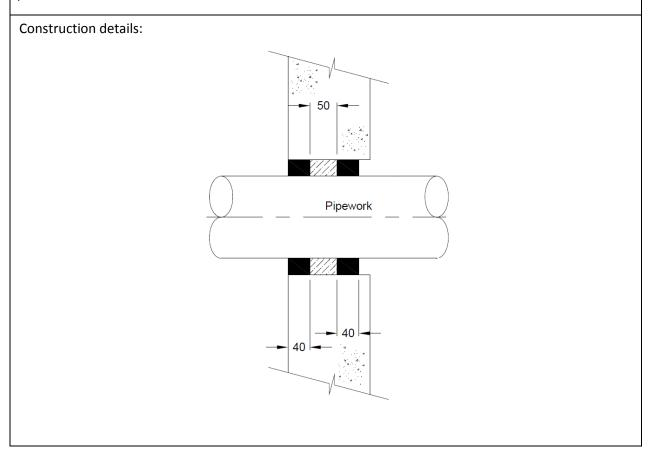
^{\$} In Germany the pipes have additionally to comply with DIN 19535-10

^ In Germany the pipes have additionally to comply with DIN 19531-10

A.2 Rigid walls constructions with wall thickness of minimum 150 mm

A.2.1 Penetration seals for pipes, in concrete/masonry walls

Penetration Seal: Combustible pipes sealed with 40 mm deep Joints Fire Graphite Pro+, to both sides of the wall backed with Joints Fire Board Pro+ 2S, 50 mm thick. Minimum separation between penetration seals of 200 mm.



A.2.1.1

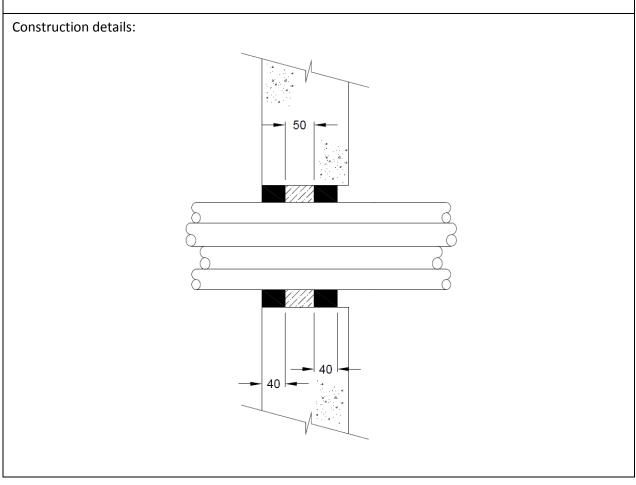
Services	Seal & Backing width	Classification		
PVC-U pipe according to EN 1329-1, EN 1452-2				
and EN 1453-1 [^] , PVC-C according to EN 1566-1				
Diameter 48 mm, wall thickness 3.2 mm	17 mm			
Diameter 68 mm, wall thickness 2 mm	41 mm	EI 240 U/C, EI 240 C/C		
Diameter 110 mm, wall thickness 3.5 mm	22 mm			
PE pipe according to EN 1519-1, EN 12201-2 and EN 12006-1 ^{\$} , ABS according to EN 1455-1 and pipes made				
from SAN+PVC according to EN 1565-1				
Diameter 32 mm, wall thickness 3.2 mm	25 mm	EI 240 U/C, EI 240 C/C		
ABS pipe according to EN 1455-1				
Diameter 36 mm, wall thickness 2.3 mm	23 mm	EI 240 U/C, EI 240 C/C		
Diameter 110 mm, wall thickness 3.5 mm	26 mm	EI 240 0/C, EI 240 C/C		

* In Germany the pipes have additionally to comply with DIN 19531-10

^ In Germany the pipes have additionally to comply with DIN 19535-10

A.2.2 Penetration seals for cables, in concrete/masonry walls

Penetration Seal: Cables sealed with 40 mm deep Joints Fire Graphite Pro+, to both sides of the wall backed with Joints Fire Board Pro+ 2S, 50 mm thick. Minimum separation between penetration seals of 200 mm.

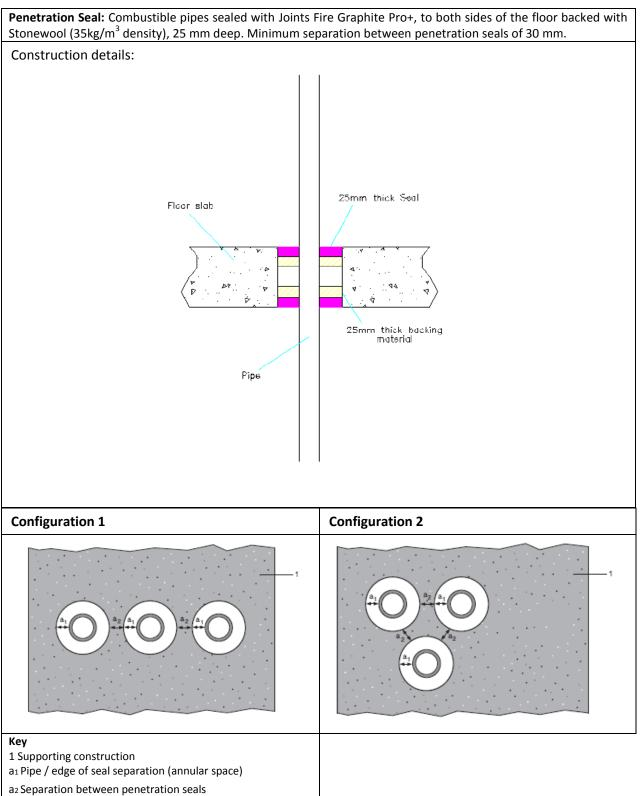


A.2.2.1

Services	Seal size (WxH or diameter)	Classification
150 x 25 mm perforated steel cable tray20 mm diameter, single copper core armoured cableTwin/earth cable	200 x 100 mm	E 240, El 180
Ø 100 mm bundle of up to 4 no. 20mm diameter, single copper core armoured cable and 12 no. twin/earth cables	150 mm Ø	E240, El 60

A.3 Rigid floor constructions with floor thickness of minimum 150 mm

A.3.1 Penetration seals, surface mounted in concrete floors



A.3.1.1

Services	Seal &	Permitted configuration	Classification
PVC-U pipe according to EN 1329-1, EN	Backing width	for seal separation	
1452-2 and EN 1453-1 [^] , PVC-C			
according to EN 1566-1			
Diameter 40 mm, wall thickness 1.8 -		1 & 2 between PVC-U	EI 240 U/U, EI 240 C/U,
3.7 mm		pipes	EI 240 U/C, EI 240 C/C
Diameter 40 mm, wall thickness 1.8 -	10-30 mm	1 & 2 between PVC-U	
3.7 mm to diameter 110 mm, wall		pipes & between 40-110	EI 90 C/U, EI 90 C/C
thickness 2.7-6.6 mm		mm Ø PE pipes	
PE pipe according to EN 1519-1, EN 1220	1-2 and EN 12006	5-1 ^{\$} , ABS according to EN 14	55-1 and pipes made
from SAN+PVC according to EN 1565-1			
Diamator 40 mm wall thickness			EI 60 U/U, EI 60 C/U,
Diameter 40 mm, wall thickness		2 between PE pipes	EI 60 U/C, EI 60 C/C
2.4-3.7 mm			EI 240 U/C, EI 240 C/C
Diameter 40, wall thickness 2.4-3.7		1 & 2 between PE pipes	
mm to diameter 110 mm, wall		& between 40-110 mm	EI 60 U/C, EI 60 C/C
thickness 4.3-10 mm	10-30 mm Ø PVC-U pipes		
Diameter 110 mm, wall thickness			
4.3-10 mm			EI 90 U/C, EI 90 C/C
Diameter 110 mm, wall thickness		2 between PE pipes	EI 60 U/U, EI 60 C/U,
10 mm			EI 60 U/C, EI 60 C/C

^{\$} In Germany the pipes have additionally to comply with DIN 19535-10

^ In Germany the pipes have additionally to comply with DIN 19531-10